California Infill Housing


Denser, Smaller, Smarter

May 13th, 2016




Panoramic Interests

Innovative Infill Development



Panoramic Interests



-- Lewis Mumford

Panoramic Interests

Current Pipeline



The Panoramic: 160 units Student Housing



Student Housing



Shattuck: 22 units Workforce Housing



200 Hyde: 168 units **Homeless Housing**




333 12th Street: 201 units Workforce Housing




Micro-PAD Homeless Housing for Cities

If the Bay Area Housing Crisis is an Iceberg...



Most for-profit developers are focusing on luxury housing


Tip of the Iceberg





Panoramic focuses on three niche areas of the iceberg

Student Housing, Workforce Housing, & Homeless Housing





Student Housing



Workforce Housing




Homeless Housing

Car Free



Micro-DNA

Mgcro-DNA



Micro-PAD 160 SF

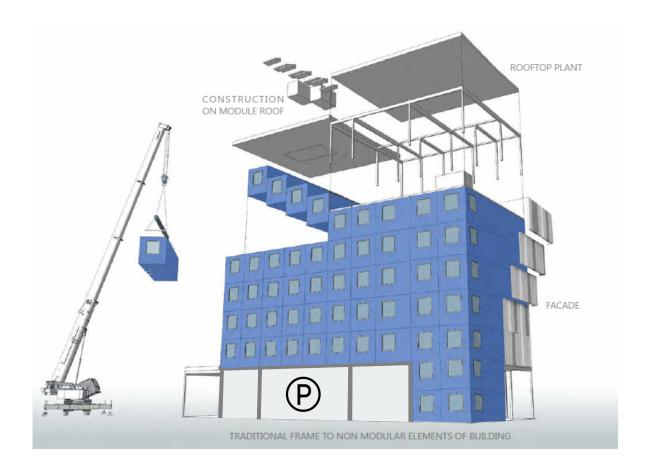


Micro-Suite 2 432 SF

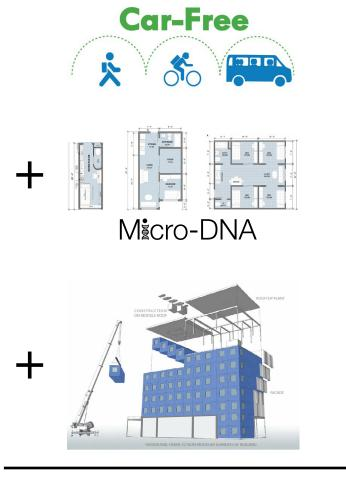


Micro-Suite 4 624 SF

Modular Construction



Car-Free + Micro-DNA + Modular Construction = Affordable Urban Housing



= Affordable Urban Housing

Applying these concepts to infill development

CITYSPACES 38 Harriet: 23 units stacked in 4 days, finished in 4 months



Before: August 18, 2013



During: August 22, 2013



After: December 31, 2013

Steel modular construction, based on ISO shipping container dimensions

Finally: Innovation in the construction industry

Intermodal size easily fits on a standard ship, truck, or train



Modules manufactured in the time it takes to pour the foundation

1) On-site foundations


4) D. III





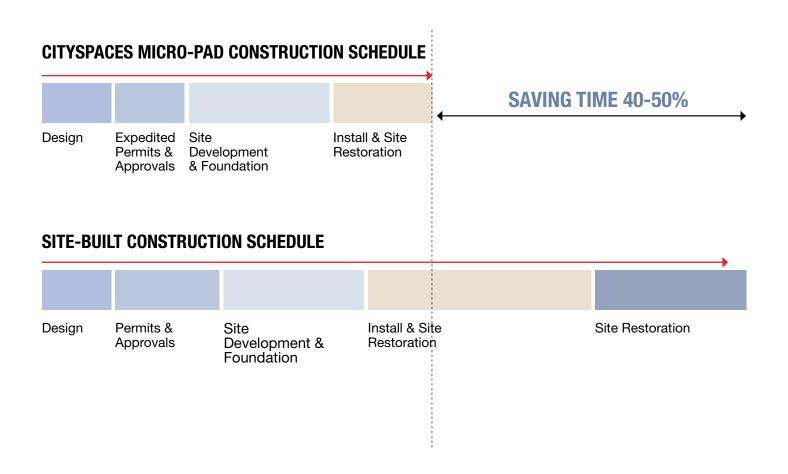






Student housing, UK - 190 apartments - 8 DAYS (2015)





The interiors **AND** exteriors of prefab buildings can look exactly like conventional structures.



citizenM Hotel, Amsterdam. Prefab steel-modular construction, 2009.

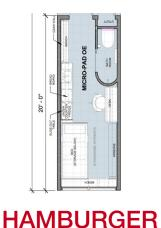
Applying the three components of affordable housing to three floor plans

Panoramic Interests business plan: mass-fabrication of three units of housing



CREATORS OF CITYSPACES®





Micro-PAD 160 SF



CHEESEBURGER

Micro-Suite 2 432 SF



DOUBLE-DOUBLE

Micro-Suite 4 624 SF

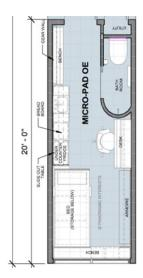
CITYSPACES Micro-PAD: The Hamburger

Ideal application for homeless housing supportive units



CREATORS OF CITYSPACES®





HAMBURGER

Micro-PAD 160 SF

Challenges & barriers to permanent, supportive housing for the homeless

Inadequate & insufficient housing stock

Escalating construction costs

Lack of public funding

High land costs

Rising rents



Housing First Model: permanent, supportive housing

The Washington Post

Inspired Life

Meet the outsider who accidentally solved chronic homelessness



By Terrence McCoy May 6 🔀 🔰 Follow @terrence_mccoy



Sam Tsemberis, founder and CEO of Pathways to Housing, stands near one of the buildings in NE Washington D.C. that offers housing to formerly homeless. (Photo by Reza A. Marvashti for The


"...It's that simple," he said. "Give homes for the homeless, and you will solve chronic homelessness."

> -Sam Tsemberis Washington Post, May 6, 2015

Housing First Model: permanent, supportive housing

New York City: cost savings with housing first method

"a model so simple children could grasp it, so cost-effective fiscal hawks loved it, so socially progressive liberals praised it."



Housing First Model: permanent, supportive housing

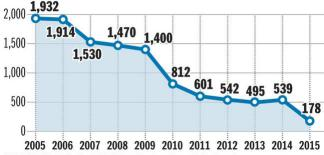
Utah: a largely conservative state

"It's not just more compassionate -- it's cheaper."

-Gordon Walker, Utah Housing Official *LA Times*, May 24, 2015



Utah chronic homeless count 2005-2015



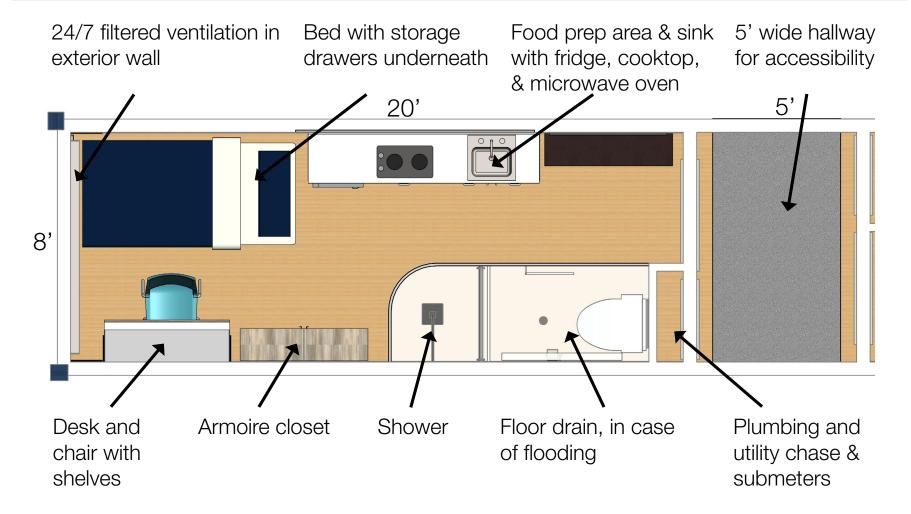
SOURCE: 2015 Point in Time Count, Utah Division of Housing and Community Development

DESERET NEWS GRAPHIC

LOLINE INLING GIVA

CITYSPACES Micro-PAD floorplan

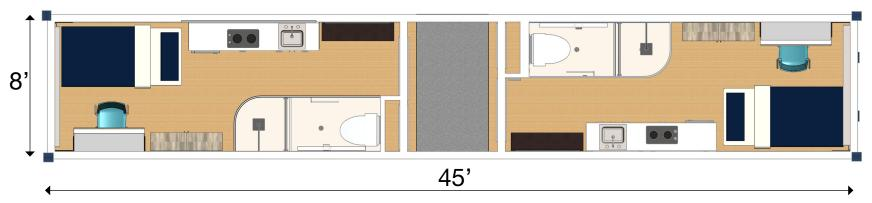
Turn-key, self-contained, indestructible



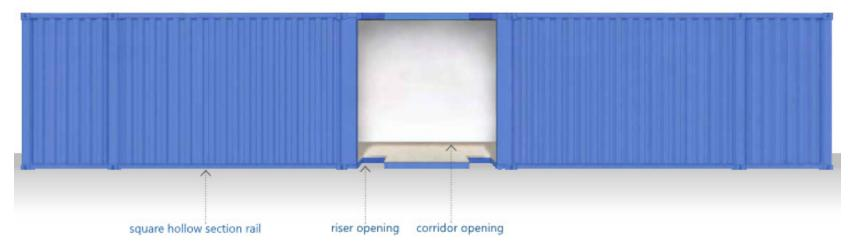
CITYSPACES Micro-PAD module

2 CITYSPACES Micro-PADs are connected with a 5' hallway & contained in a 45' x 8' module

Floor plan view



Elevation view of module



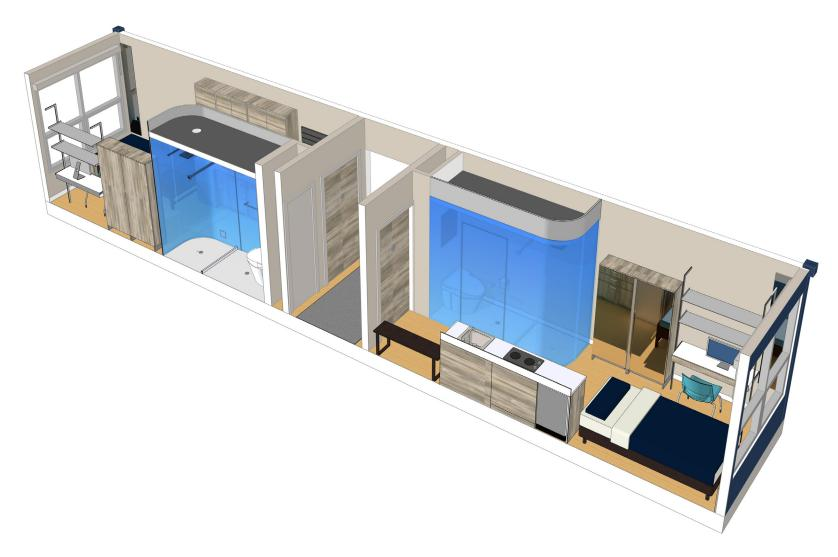
CITYSPACES Micro-PAD

Incredible strength. Ultimate simplicity.



CITYSPACES Micro-PAD

Incredible strength. Ultimate simplicity.



CITYSPACES Micro-PAD interior

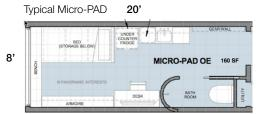
Self-contained supportive housing



Design inspired by citizenM Hotel \$159-\$400 / night












CITYSPACES Micro-PAD interior

Self-contained, supportive housing

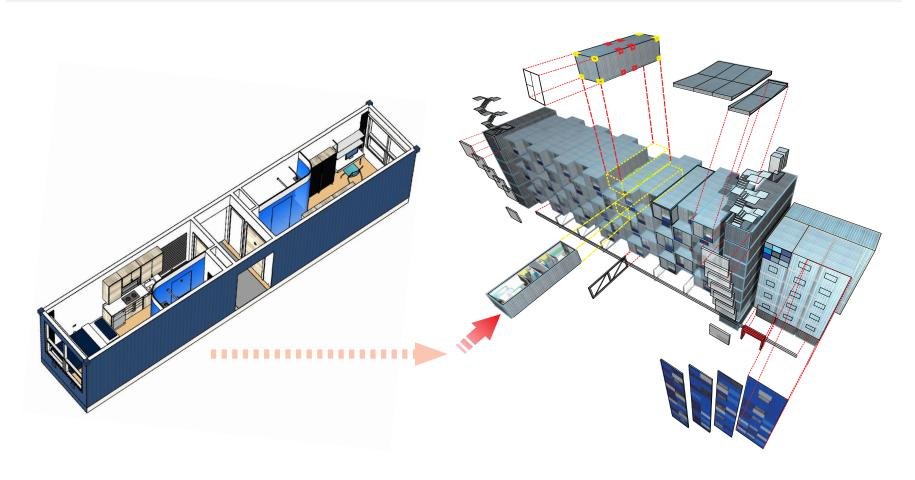
Each unit equipped with:

- •Full kitchen
- Dishwasher, fridge, garbage disposal
- Captains bed with storage underneath
- •Full bath with toilet and shower
- Desk with floating shelves above
- Plenty of natural light
- •24-hour filtered air via heat exchanger
- Wall-mounted flat screen TV
- Armoire closet
- •Gear wall at entry for more storage
- Window bench with views
- Operable windows




©Panoramic Interests 2016 29

CITYSPACES Micro-PAD modules are stacked like Lego blocks & erected in DAYS



San Francisco rapid supportive housing for homeless



4,400 +/- unhoused homeless in San Francisco. This ship could deliver housing for all those individuals, using only 24% of its capacity. (Capacity: 18,000 TEUs)

Los Angeles rapid supportive housing for homeless



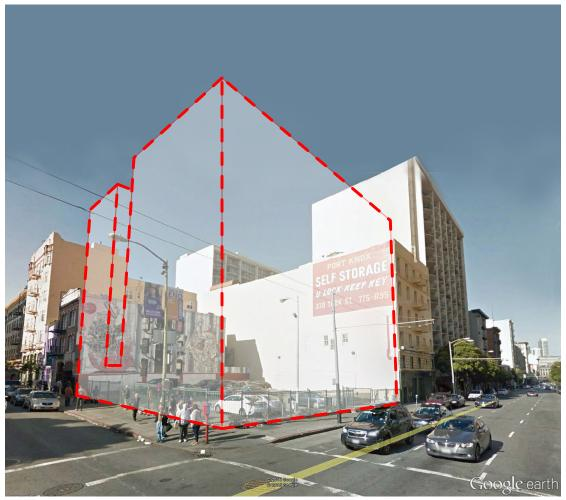
10,000 +/- chonically homeless in Los Angeles. This ship could deliver housing for all those individuals, using only 56% of its capacity. (Capacity: 18,000 TEUs)

©Panoramic Interests 2016 32

200 Hyde Street (Corner of Hyde and Turk in Tenderloin): 7,650 square foot site

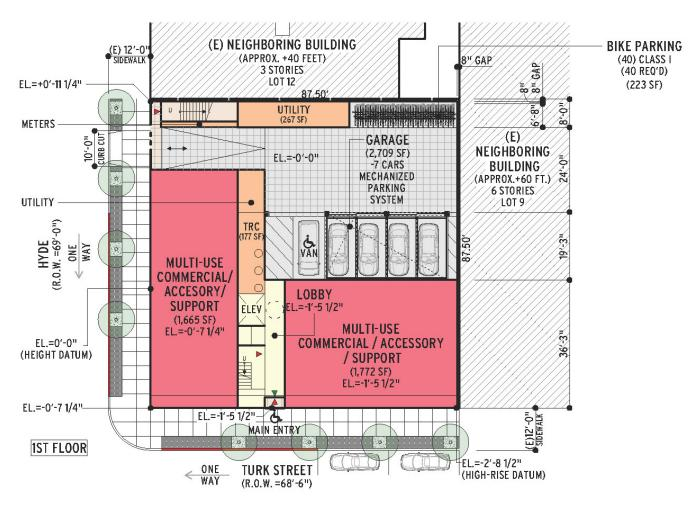


200 Hyde Street - 168 SF Micro-PADs in 85' tall, 8 story building.



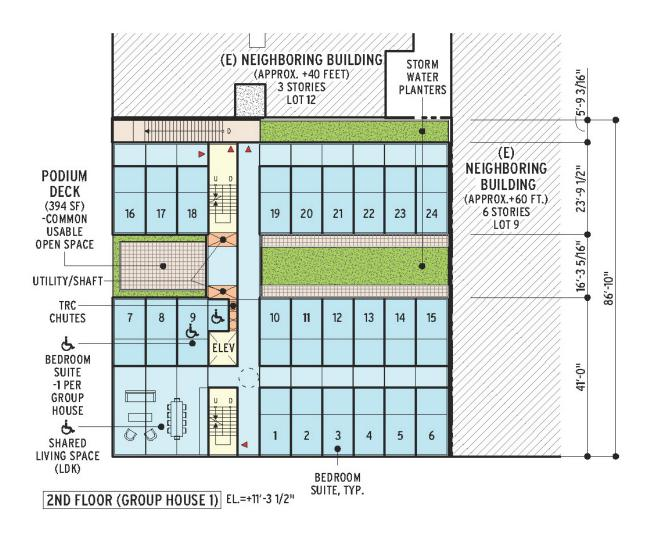
Much needed ground floor retail and services

Ground floor built out with support services space (psychiatric care, job placement, detox programs, etc.)



D. KAINZEKI

Maximum efficiency on residential floorplates: 168 SF Micro-PADs (956 units/acre)



CITYSPACES Micro-PAD



CITYSPACES Micro-PAD: The Cheeseburger

Ideal application for student housing and workforce housing



CREATORS OF CITYSPACES®





CHEESEBURGER

Micro-Suite 2 432 SF



©Panoramic Interests 2016 38

CITYSPACES Micro-PAD: The Cheeseburger

Ideal application for student housing and workforce housing



CREATORS OF CITYSPACES®






DOUBLE-DOUBLE

Micro-Suite 4 624 SF



Timeless advice from a 15th century city planner



"Small rooms or dwellings set the mind on the right path, large ones cause it to go astray."

- Leonardo da Vinci



©Panoramic Interests 2016 40